



FUNDED BY:









































Table of Contents



01

1. Welcome

About the Moto Canada Rider Community Fund
Deadline

02

2. Program Overview

Project Focus Areas Timeline

03

3. Program Eligibility

Eligible Organizations Ineligible Organizations Eligible Project Examples Ineligible Activities

04

4. Application Evaluation

Assessment Criteria Expectations from successful recipients

05

5. How to Apply

Deadline

Welcome!



About the Moto Canada Rider Community Fund

The Moto Canada Rider Community Fund is an annual grant available to on-road and off-road non-profit organizations that promote powersport riding in Canada and demonstrate a strong commitment to the following values:

- 1. Promoting a positive and inclusive riding culture
- 2. Advocating for rider rights and safety
- 3. Proactively identifying and mitigating risks
- 4. Supporting trail maintenance, access, and infrastructure development
- 5. Reducing barriers to access for all riders
- 6. Expanding volunteer engagement and community involvement
- 7. Prioritizing environmental sustainability through responsible riding practices

Moto Canada seeks to prioritize projects that align with these values and demonstrate the greatest impact, while fostering the growth of the Canadian riding community. The fund, supported by Moto Canada's member companies, is designed to eliminate barriers and provide essential support for the development of riding activities nationwide.

About the funders:

The funders of the Moto Canada Rider Community Fund are the member companies supporting Moto Canada. The funders are the following member companies: Honda, Polaris, Suzuki, Arctic Cat, Royal Enfield, Argo, BMW Motorrad, BRP, Ducati, Harley-Davidson, Kawasaki, Yamaha, Piaggio, KTM, Polaris, and Triumph.

Deadline to apply:

Application open: October, 2024

Application closed: November 10, 2024



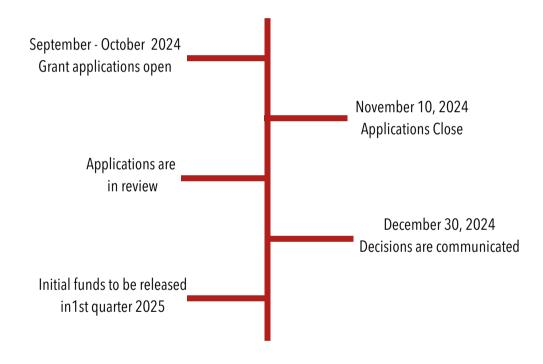
Program Overview



Project Focus Areas

The Moto Canada Rider Community Fund will support projects focused on the On-Road riding community, the Off-Road riding community, or both. During the application process, each applicant must specify the focus area or industry they represent.

Timeline:





Program Eligibility

Eligible Organizations

To be eligible for the Moto Canada Rider Community Fund, organizations must:

- Be involved in the on-road or off-road motorcycle, scooter, ATV or UTV industry in Canada
- Actively remove barriers to riding or support a positive, safe riding lifestyle
- Be a Canadian not-for-profit organization
- · Promote the shared values of Moto Canada
- Be a provincial or national organization

Ineligible Organizations

- Clubs
- · Racing teams
- Events
- For-profit organizations

Ineligible Activities

Examples of ineligible grant funding activities are:

- Non-compliant expense that only benefits an individual from the recipient organization rather than benefitting
 the overall purpose of the grant and Moto Canada i.e. Safety training sessions or diversity workshops
 exclusively for the organization's staff and do not involve or benefit the wider riding community
- Developing or maintaining trails that are on private land and not accessible to the public or the riding community.
- Branding materials that do not comply with Moto Canada's guidelines or misrepresent the brand
- ALL EXPENSES MUST BE RELATED TO THE PROPOSED PROJECT/PROPOSAL

Please note that the full details are outlined in the Terms & Conditions contract, which will be accessible through the application portal as you proceed with your application submission.





Funding Overview

Support from Moto Canada Rider Community Fund is not guaranteed and is subject to annual availability. Funding decisions are made by the Moto Canada Board on an annual basis. Projects selected for funding must clearly demonstrate a significant need and present a strong case for a meaningful return on investment.



Application Evaluation

On-Road Criteria & Weighting

- Promote a safe, diverse and positive riding culture 40%
- Disseminate positive information & advocate on behalf of riders & the industry 20%
- Overt and effective promotion of our brand & partnership 15%
- Effective administration, governance and risk management processes 10%
- Grow volunteer pools 15%

Off-Road Criteria & Weighting

- Promote a safe, diverse and positive riding culture 30%
- Contribute to sustainable trail infrastructure 30%
- Overt and effective promotion of our brand & partnership 20%
- Effective administration, governance and risk management processes 10%
- Grow volunteer pools 10%



Please ensure that your project proposal aligns with the assessment criteria outlined above. While you have the flexibility to represent this criteria in your own way, be mindful of the guidelines, especially regarding ineligible activities. Adhering to these will help set you up for success.



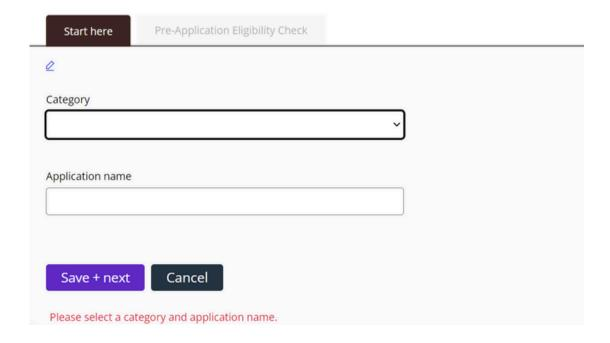
How to Apply

If you need asssistance with the technical side of the grant application platform (Good Grants), please contact: help@goodgrants.com

- Go to our Moto Canada website and start applying through the Good Grants platform!
- Next, you will create a Good Grants account using an email address that you will use to access the platform
- Then, you will start your application by selecting your category on-road, off-road, or on-road & off-road & provide an application name -> could be the organization's name

My applications → Application form → Start application

All questions must be answered, unless marked optional.



4

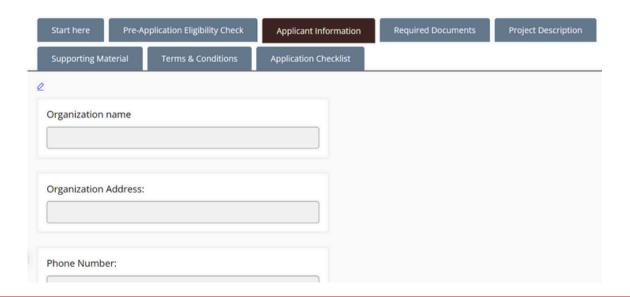
Before starting to apply, you will be required to complete a pre-application eligibility check. At the end of completing the questions, you must click on check eligibility at the bottom.

Manage applications → Application form 😂 → Start application ① All questions must be answered, unless marked optional. Pre-Application Eligibility Check 📚 Supporting Material Application Checklist 🎏 Is your organization a registered non-profit? O Yes O No Select which option fits your organization best: O Provincial Federation National Federation O None of the above Check eligibility Save + close Save + next **Preview**

After you are deemed eligible (you will receive an automatic message), you will begin completing the application by initially filling out basic information about the organization.

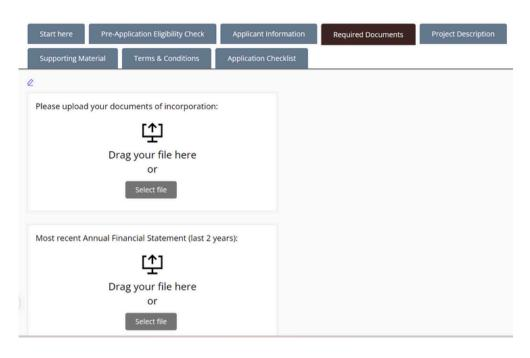
My applications → Application form → Edit application

All questions must be answered, unless marked optional.



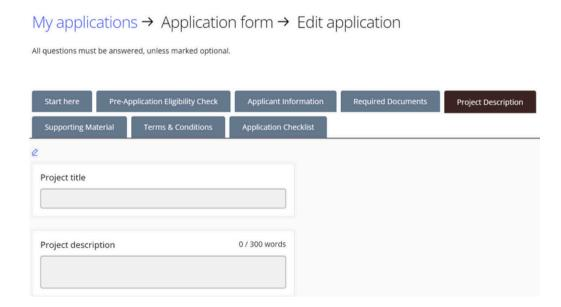
6

You will notice that each question of the application process is **required.** Please ensure that each question is adequately filled out as you advance through each tab. The required documents section will ask for the upload of several important documents regarding the organization.





You're halfway there! In this tab, you'll need to answer a few questions and submit two documents. First, you'll be asked to provide a Grant Workplan using the template provided in the questionnaire. Then, you'll need to submit a Risks & Mitigation Plan for your project proposal. While there's no template for this part, please ensure your plan is clearly outlined and addresses potential risks along with their mitigation strategies.



Next, you will have two documents to upload as part of the supporting material section. One document refers to the organization's strategic plan/document outlining long-term goals. The second document is a needs assessment of the project proposal. This document is essentially an assessment of an existing problem. It could outline identifying the group of people affected by the problem, groups/other organizations responsible for the problem, some research on the issue (if available) on the issue, the need to resolve the issue, and proposed solutions. The categories mentioned are just suggested items.

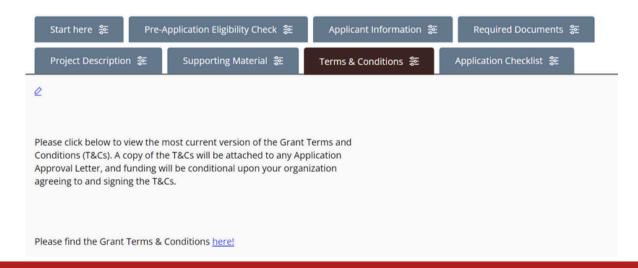
My applications → Application form → Edit application All questions must be answered, unless marked optional. Start here Pre-Application Eligibility Check Applicant Information Required Documents Project Description Supporting Material Terms & Conditions Application Checklist Please upload your strategic plan outlining your non-profits long-term goals: Drag your file here or Select file Please upload a needs assessment to demonstrate the need for the project:

You're almost at the finish line! The terms and conditions outlined here are the rules all final grant recipients must agree to.

Please review the entire document carefully. The full document will be accessible through the questionnaire. As the last step in this section, you'll need to sign the document and upload the signed copy.

All questions must be answered, unless marked optional.

ГАТ





Final step! This section is a quick checklist to review all the items you've already completed. It's a final check before you submit your grant application.

My applications → Application form → Edit application

All questions must be answered, unless marked optional.

Start here Pro	e-Application Eligibility Check	Applicant Information	Required Documents	Project Description
Supporting Material	Terms & Conditions	Application Checklist		
2				
Before fully submitting the grant application form, pleasure ensure that you have completed & submitted all the required sections & documents.				
The checklist items are: I verified that I am an eligible organization				
	sic information about the organi	ization		
I have submitted all required documents: incorporation papers, financial statement, tax information, liability insurance, a list of board members and positions held, and finally either a recent Annual Report, most recent Board Meeting minutes, or an activity report				

You have come to the finish line!

If you need help throughout the process, please contact Cristina Bacara at Crbacara@motocanada.com or by calling (519)-777-7847

